


EE07

Interchangeable Humidity / Temperature Probes with Digital Output

EE07 is ideal for demanding climate control and OEM applications and features the well-proven E+E HC105 humidity (RH) sensor. It is available in polycarbonate or metal enclosure, as well as for temperature (T) measurement only.

The wide T working range, the T compensation and the choice of filter caps make EE07 appropriate for both indoor and outdoor use. Due to the excellent RH and T accuracy, the probe can be employed with the optional radiation shield even in meteorology. The E+E proprietary coating protects the humidity sensor against corrosion and dirt, which leads to best long term stability even in harsh environment.



The measured values are available on the serial E2 interface. The M12 connector allows for EE07 replacement within seconds. The user can perform the RH and T adjustment of the probe with the optional configuration

Typical Applications _

Features

Demanding climate control Outdoor and meteorology OEM applications

Outstanding RH and T Accuracy Excellent long term stability Digital output Pluggable and interchangeable

Technical Data _

Measured values

Relative Humidity	E.E.110405
Sensor element	E+E HC105
Digital output (2 wire E2 interface) ¹⁾	output value: 0.00100.00 % RH
Working range	0100 % RH
Accuracy incl. hysteresis and nonlinearity	±2 % RH (090 % RH) ±3 % RH (90100 % RH)
	Traceable to intern. standards, administrated by NIST, PTB, BEV
Temperature dependence	< (0.025 + 0.0003 x RH) [* RH / C]
Temperature Sensor element Digital output (2 wire) ¹⁾	Pt1000 (tolerance class A, DIN EN 60751) output value: -40.00+80.00 °C (-40176 °F)
Accuracy (at 20 °C (68 °F): ±0.1 °C (±0.18 °F)	Δ°C 0.5 0.4 0.3 0.2 0.1 0.1 0.2 0.1 0.2 0.1 0.3 0.2 0.1 0.3 0.4 0.5 0.6 0.7 0.8 0.8 0.8 0.8 0.8 0.8 0.8 0.8

General

eral ,			
Supply voltage (Class III) 🕪	3.8 V DC - 5.5 V DC		
Current consumption	< 1.5 mA		
Voltage digital interface	max. 3.5 V		
Housing	polycarbonate or stainless	steel / IP65	
Electromagnetic compatibility ²⁾	EN 61326-1		(6
	EN 61326-2-3		~ ~
Temperature range	working temperature:	-4080 °C (-40176 °F)	
	storage temperature:	-4060 °C (-40140 °F)	
Max. cable length ³⁾	30 m (98.4 ft)		

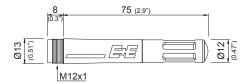
- 1) For details see support literature at www.epluse.com/EE07
- 2) No protection against surge3) Depends on the bus frequency

EE07 v2.3 / Modification rights reserved

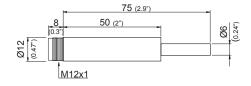


Dimensions (mm/inch)

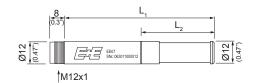
EE07-PFTx, EE07-PT1



EE07-MT



EE07-MFTx



Filter	L ₁	L ₂
Stainless steel grid	79.5 mm (3.13")	38.5 mm (1.52")
H_2O_2	73.5 mm (2.89")	33 mm (1.3")

Connection Diagram



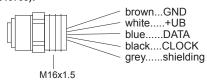


1...GND

2...+UB 3...DATA

4...CLOCK

M12x1 flange coupling with 50 mm (2") flying leads (HA010705):



E+E Sensor Coating

The E+E proprietary sensor coating is a protective layer applied to the sensing elements. The coating extends substantially the lifetime and the measurement performance of EE07 in corrosive environment. Additionally, it improves relevantly the long term stability in dusty, dirty or oily applications by preventing stray impedances caused by deposits on the active sensor surface.

Ordering Guide

Humidity & Temperature Probes:

HOUSING		MODEL		FILTER		COATING	
metal ¹⁾ polycarbonate	(M) (P)	humidity and temperature	,	membrane PTFE metal grid H ₂ O ₂ ¹⁾ stainless steel grid ¹⁾	. ,	without with	(no code) (HC01)
EE07-							

¹⁾ The metal housing (M) is only available with stainless steel grid filter (9) and with H₂O₂ filter (8). The stainless steel grid filter (9) is only available with metal housing (M).

Temperature Probes:

HOUSING		MODEL		FILTER (ONLY FOR HOUSING P)		
metal	(M)	temperature	(T)	membrane	(1)	
polycarbonate	(P)					
EE07-						

Order Example_

EE07-PFT6

Polycarbonate Housing: Model: Humidity and temperature

Filter: Metal grid without Coating:

EE07-MT

Housing: Metal Model: Temperature

EE07 v2.3 / Modification rights reserved





- EE07 probe according to ordering guide Inspection certificate according to DIN EN10204 3.1

Accessories (See data sheet "Accessories").

- M12x1 flange coupling with 50 mm (2°) flying leads
- Connecting cable M12x1 flying leads (1.5 m (59.1") / 5 m (196.9") / 10 m (393.7"))
- Radiation shield with cable gland (M20x1.5)
- Configuration adapter

HA010819/20/21 see data sheet EE-PCA

HA010705 HA0101xx HA010502

EE07 v2.3 / Modification rights reserved